

#### Monday, February 04, 2019

# Market Themes/Strategy/Trading Ideas – The week ahead and refreshed FX forecasts

- Better than expected January headline NFP numbers on Friday saw the USD firming against most of the majors (especially against the JPY) and boosted UST yields (5y outperforming). This was despite downward revisions to the previous month's reading, as well as a higher than expected 4.0% unemployment rate and a larger than expected deterioration in hourly earnings to 0.1% mom. Meanwhile, note that the headline Jan ISM clocked a better than expected 56.6 but this was accompanied by softer employment sub-index as well as significantly softer than expected prices paid sub-index.
- Elsewhere, the AUD underperformed after China's January Caixin manufacturing PMI disappointed with a larger than expected deterioration to 48.3. Note that over the weekend, the Caixin composite and services PMIs also deteriorated from the previous month. On other fronts, the USD-CAD fell through 1.3100 on the back of firmer crude.
- Sentiments this week may start on a slightly positive footing with encouraging comments about the Sino-US trade talks from President Trump. The FX Sentiment Index (FXSI) dipped further within Risk-Neutral territory on Friday.
- The calendar this week is expected to feature a raft of central bank guidance, with the RBA policy meeting on Tuesday (implied odds of a rate cut this year continue to climb), BOE on Thursday, and the RBA's Statement on Monetary Policy on Friday. In addition, a host of central bank appearances also present headline risks, including from the Fed's Powell on Thursday.
- Ahead, the DXY may remain inherently top heavy with downside support seen at the 200-day MA (95.333). Structurally, markets may continue to attempt to strike a balance between the weakened state of the USD and the still soggy global macro complex (which typically incites flight to the USD).

Treasury Research & Strategy

#### **Emmanuel Ng**

+65 6530 4037 ngcyemmanuel@ocbc.com

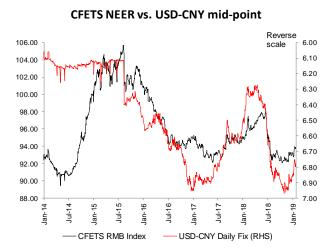
#### **Terence Wu**

+65 6530 4367 TerenceWu@ocbc.com



#### **Asian Markets**

- We have a truncated week in Asia this week in light of the Lunar New Year holidays in the region. However, central bank policy rhetoric in Asia will be watched for a softening in the wake of the FOMC. On this front, look to the Bank of Thailand MPC on Wednesday, the BSP on Thursday, and the RBI (market expectations for a rate cut have continued to accumulate) also on Thursday. Apart from the disappointing China Caixin manufacturing PMI, the slew of Asian manufacturing PMIs released on Fri also continued to show degradation from the previous month.
- India's budget announcement left the INR weaker against the USD in line
  with its Asian peers with govies yields alos tipping higher. In a nutshell,
  negative investor reactions dominated in the face of more optimistic than
  expected revenue projections and higher than expected borrowing plans,
  fueling fiscal slippage concerns.
- EPFR data meanwhile indicate another jump in net implied fund inflows for Asian (excl Japan, China) in the latest week but net implied flows for the region flipped to an outflow balance. Actual net portfolio flows meanwhile show a further pickup in net inflows for South Korea (largely on the back of equities) as well another jump higher in net equity inflows for Taiwan. Indonesia is also clocking firmer net inflows with net bond flows continuing to hold steady while net equity inflows have also picked up. The net flow environment for Thailand meanwhile has dipped into outflow territory with the pickup in net equity inflows eclipsed by deepening net bond outflows. For India, the minor net outflow environment may worsen if sentiment continues to deteriorate post the budget announcement.
- **SGD NEER**: The SGD NEER is softer this morning at +1.63% above parity (1.3729), implied USD-SGD thresholds largely stable. Watch for the January manufacturing PMI to be released today (1300 GMT).
- CFETS RMB Index: China on holiday today.





Source: OCBC Bank, Bloomberg



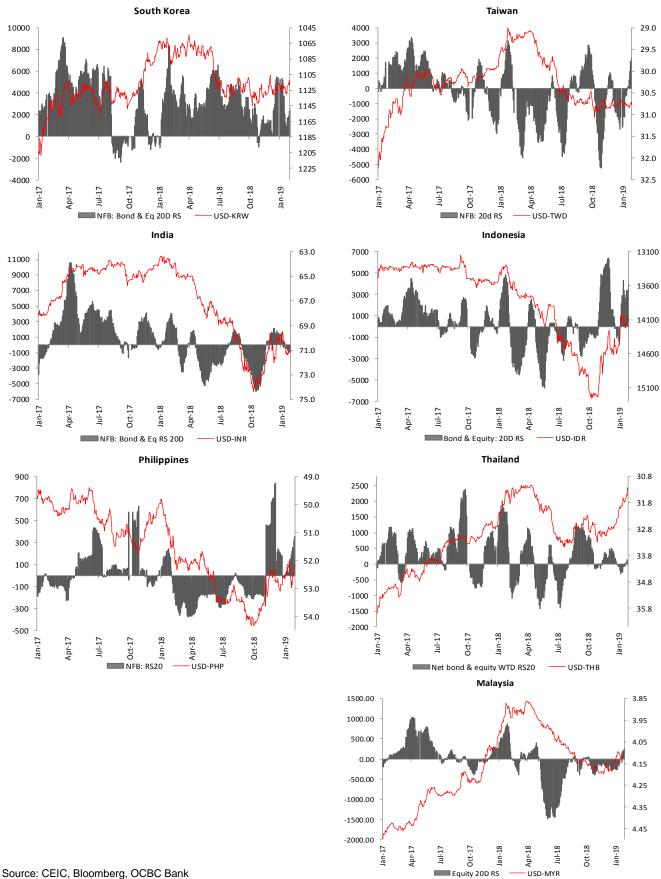
### **Short term Asian FX/bond market views**

	LICD Asis	1	M ASIAN FX/DONG MARKET VIEWS
Ol. i	USD-Asia	10y govie (%)	Rationale
China	<b>\</b>	$\leftrightarrow$	Record liquidity injection in open market operations on 16 Jan, inaugural TMLF on 23 Jan. Officials on 15 Jan indicate that taxes will be cut "on a larger scale" and the PBOC stated that it would guide funding costs lower and strengthen counter cyclical
			adjustments. PBOC announces RRR cut on 04 Jan. 4Q GDP as expected at 6.4% yoy. Dec monetary aggregates show new yuan loans and aggregate financing beating
			expectations. Dec CPI/PPI decelerate further, Dec exports and imports surprised with a
			contraction, industrial profits deteriorate further at -1.9% yoy. Dec retail sales and industrial production in-line to stronger than expected. Jan PMIs improve but Caixin PMIs weaken further.
S. Korea	<i>↔</i> /↓	<i>↔</i> /↑	BOK static in January, but downgraded 2019 growth and inflation forecasts further. BOK expected to retain accommodative stance, but the governor noted that a rate cut is not in
			the pipeline. Jan CPI (headline and core) softer than expected again. Dec exports go into contraction at -1.2% yoy. Jan manufactuirng PMI deteriorates further to 48.3. Nov current account surplus shrank to lowest level since April. 4Q GDP higher than expected
			at +3.1% yoy on the back of fiscal support.
Taiwan	↔/↓	$\leftrightarrow$	4Q GDP disapooints at +1.76%. CBC static at 1.375% in Dec 2018. CBC governor ambivalent on the benchmark rate. Some CBC members looking towards policy normalization to afford the authority eventual downside wiggle room. Jan manufacturing PMI drops to 47.5. Price pressures soften and Dec CPI surprises with a -0.05%
	_		contraction. Political premium being built in. Dec exports orders slump -10.5% yoy.
India	<i>↔</i> /↑	$\longleftrightarrow$	Budget announcement in Feb underscore fliscal slippage concerns. Dec WPI significantly softer than expected while CPI was cooler than expected, although RBI governor sees core inflation remaining sticky at a high 6%. 3Q GDP weaker than expected. RBI static in Dec (new governor perceived to be more dovish). Jan manufacturing PMI improves to 53.9. Dec mechandise trade deficit came in lower than expected. Elections due Apr/May 2019.
Singapore	<b>+</b>	$\leftrightarrow$	SGD NEER veering away from the extreme end of its fluctuation band. Expect movements in the USD-SGD to track broad USD prospects. 4Q GDP surprises on the downside at 1.6% saar, though 3Q GDP was revised higher to 3.5% saar. Dec 2018 CPI readings came in a touch warmer than expected. Dec IPI disappoints at +2.7% yoy.
Malaysia	↔/↓	$\leftrightarrow$	BNM static at 3.25% in Jan 2019 and is expected to be static through 2019. Dec CPI cooler than expected +0.2% yoy. Frosty market reception to the latest budget announcement (significantly larger than expected 2018 budget deficit). Dec manufacturing PMI falls to 47.7 from 48.4. Nov export growth decelerates to +1.6% yoy.
Indonesia	$\leftrightarrow$	<i>↔</i> /↑	BI views IDR as undervalued. Note sustained positive investor response to bond auctions. BI remained static on its policy rate in Jan. Primary policy focus remains centred on current account deficit containment and maintaining a sufficient yield buffer. BI governor reiterates that the benchmark rate is already near its peak although stance is still characterized as "hawkish". If the Fed is in fact static in March, BI may relent and turn neutral. Dec CPI readings came in mixed, export (contraction)/import performance weakens. Elections slated for 17 April 2019.
Thailand	<b>\</b>	$\leftrightarrow$	BOT now uncomfortable with the baht's recent gains. RTrade momentum deteriorated in Dec 18. BOT governor reiterated accommodative policy is still important. Dec headline and core inflation softer than expected while manufacturing PMI picked up to 50.3. Elections scheduled on 24 March.
Philippines	$\leftrightarrow$		BSP remained static in Dec as expected. BSP governor open to RRR cut. 4Q GDP below expectations at 6.1% yoy. Dec manufacturing PMI weakens to 53.2 from 54.2. Dec CPI softer than expected at +5.1% yoy. 2018 fiscal deficit likely widened to 3.1%.

Source: OCBC Bank









R1

1.1500

1.3100

0.7272

0.6925

1.3095

110.00

1.3600

1.5500

1.2400

1.7700

0.9800

1319.43

15.90

55.40

R2

1.1534

1.3217

0.7290

0.6942

1.3100

110.12

1.3625

1.5540

1.2528

1.7772

0.9805

1325.40

16.08

55.66

**Technical support and resistance levels** 

Current

1.1454

1.3079

0.7240

0.6901

1.3090

109.55

1.3513

1.5480

1.2336

1.7675

0.9784

1314.10

15.88

55.38

S1

1.1400

1.3036

0.7200

0.6900

1.3069

109.00

1.3500

1.5400

1.2318

1.7600

0.9775

1300.00

15.80

55.30

S2

1.1397

1.3000

0.7169

0.6803

1.3000

108.11

1.3463

1.5367

1.2311

1.7447

0.9700

**EUR-USD** 

**GBP-USD** 

**AUD-USD** 

NZD-USD

**USD-CAD** 

**USD-JPY** 

**USD-SGD** 

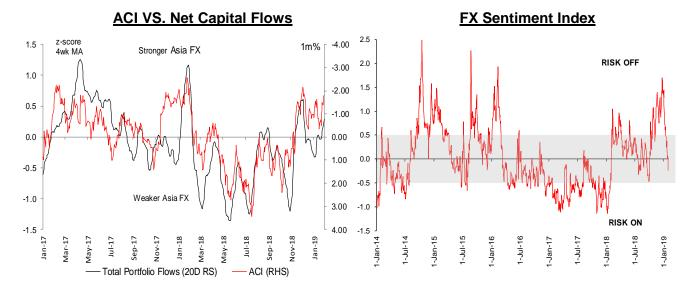
**EUR-SGD** 

JPY-SGD

**GBP-SGD** 

AUD-SGD

Source: OCBC Bank



Source: OCBC Bank Source: OCBC Bank

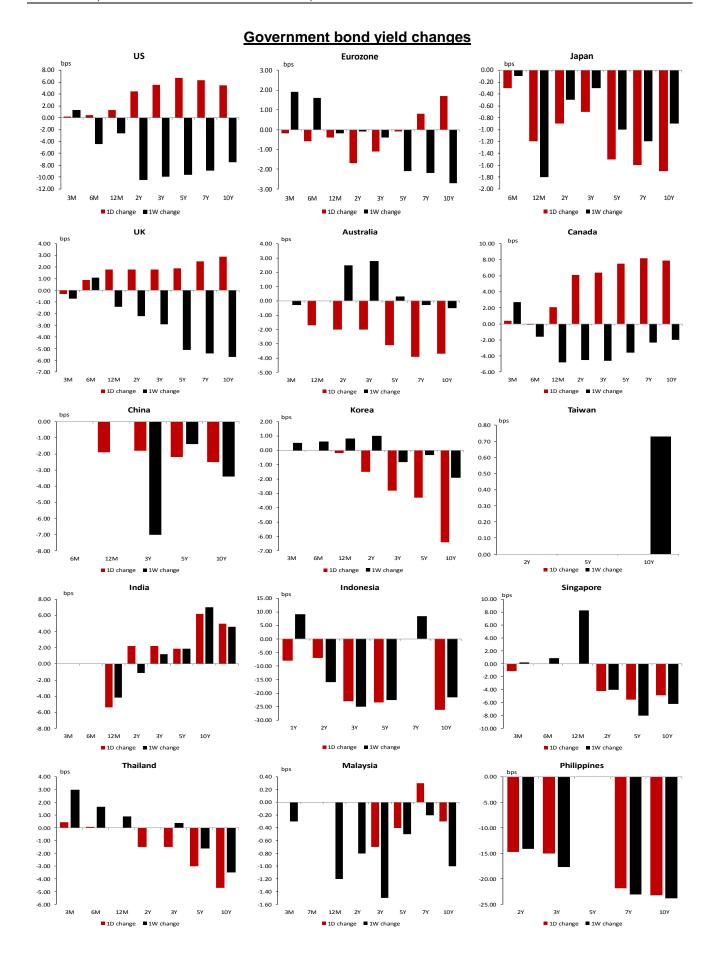
	1M Correlation Matrix											
	DXY	USGG10	CNY	SPX	MSELCAPF	CRY	JPY	CL1	VIX	ITRXEX	CNH	EUR
DXY	1	0.578	0.237	0.09	0.077	0.187	0.611	-0.037	0.138	-0.097	0.346	-0.959
SGD	0.818	0.702	0.706	-0.418	-0.41	-0.17	0.277	-0.409	0.579	0.38	0.761	-0.668
IDR	0.761	0.599	0.513	-0.314	-0.308	-0.07	0.315	-0.292	0.524	0.334	0.525	-0.682
MYR	0.69	0.581	0.582	-0.207	-0.204	-0.016	0.338	-0.14	0.464	0.161	0.597	-0.613
JPY	0.667	0.566	0.586	-0.538	-0.468	-0.37	0.04	-0.612	0.706	0.53	0.576	-0.536
CAD	0.65	0.467	0.397	0.088	0.078	0.042	0.472	-0.109	0.336	-0.036	0.439	-0.653
CHF	0.631	0.682	0.465	-0.267	-0.24	0.028	0.194	-0.355	0.515	0.238	0.471	-0.55
CNH	0.617	0.543	0.363	0.099	0.132	0.01	0.592	0.012	0.364	-0.118	0.4	-0.632
PHP	0.611	0.385	-0.176	0.662	0.641	0.497	1	0.564	-0.307	-0.637	-0.093	-0.74
CNY	0.578	1	0.393	-0.158	-0.102	0.186	0.385	-0.14	0.262	0.111	0.474	-0.489
THB	0.525	0.17	-0.478	0.822	0.807	0.623	0.89	0.707	-0.498	-0.785	-0.403	-0.694
KRW	0.428	0.203	-0.584	0.746	0.78	0.742	0.651	0.736	-0.519	-0.729	-0.514	-0.589
USGG10	0.346	0.474	0.981	-0.67	-0.731	-0.507	-0.093	-0.616	0.773	0.616	1	-0.13
TWD	0.237	0.393	1	-0.747	-0.797	-0.595	-0.176	-0.7	0.811	0.688	0.981	-0.026
INR	0.15	0.415	0.818	-0.922	-0.92	-0.556	-0.539	-0.805	0.76	0.901	0.757	0.08
GBP	0.022	-0.179	-0.7	0.796	0.862	0.453	0.622	0.654	-0.583	-0.728	-0.687	-0.289
NZD	-0.606	-0.72	-0.832	0.624	0.617	0.311	-0.018	0.626	-0.736	-0.539	-0.841	0.41
AUD	-0.642	-0.604	-0.677	0.46	0.389	0.309	-0.204	0.459	-0.733	-0.442	-0.711	0.523

#### **G10 FX Heat Map** Asia FX Heat Map AUD N7D EUR GBP .IPY CAD USD SGD MYR USD JPY KRW TWD THB PHP CNY SGD MYR INR IDR USD AUD JPY NZD CNY EUR SGD GBP MYR JPY KRW TWD CAD THB USD PHP SGD MYR IDR

Source: OCBC Bank Source: OCBC Bank

Source: Bloomberg







## Trade Ideas

	Inception		B/S	Currency	Spot/Outright	Target \$	Stop/Trailing Stop	Rationale	
	TACTICAL								
1	23-Jan-19		В	GBP-AUD	1.8159	1.8745	1.7865	Contrasting risk profiles in the near term	
2	31-Jan-19		s	USD-CAD	1.3131	1.2900	1.3250	Improvement in risk appetite, supportive crude	
3	31-Jan-19		В	XAU-USD	1,320.09	1,352.00	1,304.00	Improvement in risk appetite, supportive crude	
	STRUCTURAL	L							
	-		_	-	-	-	-	_	
	RECENTLY CLOSED TRADE IDEAS								
	Inception	Close	B/S	Currency	Spot		Close	Rationale	P/L (%)*
1	25-Jan-19	28-Jan-19	s	EUR-USD	1.1327		1.1435	Dovish overtones from ECB's Draghi	-0.92



## Refreshed FX Forecasts (correct as of 1 Feb)

	Spot	Mar-19	Jun-19	Sep-19	Dec-19
<b>USD-JPY</b>	108.84	108.13	106.91	106.09	105.27
<b>EUR-USD</b>	1.1441	1.1480	1.1551	1.1658	1.1764
GBP-USD	1.3096	1.3160	1.3247	1.3377	1.3507
AUD-USD	0.7238	0.7263	0.7299	0.7372	0.7446
NZD-USD	0.691	0.6975	0.7021	0.7098	0.7174
USD-CAD	1.3149	1.3055	1.3010	1.2920	1.2830
USD-CHF	0.9947	0.9968	0.9872	0.9756	0.9639
USD-SGD	1.3489	1.3413	1.3359	1.3312	1.3266
<b>USD-CNY</b>	6.7338	6.6853	6.6268	6.5853	6.5438
USD-THB	31.39	31.15	30.84	30.61	30.38
USD-IDR	13945	13793	13694	13611	13528
USD-MYR	4.0953	4.0768	4.0501	4.0128	3.9754
USD-KRW	1118.8	1114.00	1107.89	1100.22	1092.56
USD-TWD	30.776	30.613	30.458	30.304	30.151
USD-HKD	7.8459	7.8383	7.8268	7.8153	7.8038
USD-PHP	52.265	52.08	51.86	51.64	51.42
USD-INR	71.10	71.00	70.13	69.43	68.73
EUR-JPY	124.52	124.13	123.49	123.68	123.85
EUR-GBP	0.8736	0.8723	0.8720	0.8715	0.8710
EUR-CHF	1.1381	1.1443	1.1404	1.1373	1.1340
EUR-SGD	1.5435	1.5398	1.5431	1.5519	1.5606
GBP-SGD	1.7667	1.7651	1.7696	1.7807	1.7917
AUD-SGD	0.9764	0.9741	0.9751	0.9814	0.9877
NZD-SGD	0.9321	0.9355	0.9379	0.9449	0.9517
CHF-SGD	1.3562	1.3456	1.3532	1.3646	1.3763
JPY-SGD	1.2394	1.2405	1.2496	1.2548	1.2601
SGD-MYR	3.0360	3.0395	3.0318	3.0144	2.9968
SGD-CNY	4.9927	4.9843	4.9606	4.9468	4.9330



This publication is solely for information purposes only and may not be published, circulated, reproduced or distributed in whole or in part to any other person without our prior written consent. This publication should not be construed as an offer or solicitation for the subscription, purchase or sale of the securities/instruments mentioned herein. Any forecast on the economy, stock market, bond market and economic trends of the markets provided is not necessarily indicative of the future or likely performance of the securities/instruments. Whilst the information contained herein has been compiled from sources believed to be reliable and we have taken all reasonable care to ensure that the information contained in this publication is not untrue or misleading at the time of publication, we cannot guarantee and we make no representation as to its accuracy or completeness, and you should not act on it without first independently verifying its contents. The securities/instruments mentioned in this publication may not be suitable for investment by all investors. Any opinion or estimate contained in this report is subject to change without notice. We have not given any consideration to and we have not made any investigation of the investment objectives, financial situation or particular needs of the recipient or any class of persons, and accordingly, no warranty whatsoever is given and no liability whatsoever is accepted for any loss arising whether directly or indirectly as a result of the recipient or any class of persons acting on such information or opinion or estimate. This publication may cover a wide range of topics and is not intended to be a comprehensive study or to provide any recommendation or advice on personal investing or financial planning. Accordingly, they should not be relied on or treated as a substitute for specific advice concerning individual situations. Please seek advice from a financial adviser regarding the suitability of any investment product taking into account your specific investment objectives, financial situation or particular needs before you make a commitment to purchase the investment product. OCBC and/or its related and affiliated corporations may at any time make markets in the securities/instruments mentioned in this publication and together with their respective directors and officers, may have or take positions in the securities/instruments mentioned in this publication and may be engaged in purchasing or selling the same for themselves or their clients, and may also perform or seek to perform broking and other investment or securities-related services for the corporations whose securities are mentioned in this publication as well as other parties generally.

This report is intended for your sole use and information. By accepting this report, you agree that you shall not share, communicate, distribute, deliver a copy of or otherwise disclose in any way all or any part of this report or any information contained herein (such report, part thereof and information, "Relevant Materials") to any person or entity (including, without limitation, any overseas office, affiliate, parent entity, subsidiary entity or related entity) (any such person or entity, a "Relevant Entity") in breach of any law, rule, regulation, guidance or similar. In particular, you agree not to share, communicate, distribute, deliver or otherwise disclose any Relevant Materials to any Relevant Entity that is subject to the Markets in Financial Instruments Directive (2014/65/EU) ("MiFID") and the EU's Markets in Financial Instruments Regulation (600/2014) ("MiFIR") (together referred to as "MiFID II"), or any part thereof, as implemented in any jurisdiction. No member of the OCBC Group shall be liable or responsible for the compliance by you or any Relevant Entity with any law, rule, regulation, guidance or similar (including, without limitation, MiFID II, as implemented in any jurisdiction).

Co.Reg.no.:193200032W